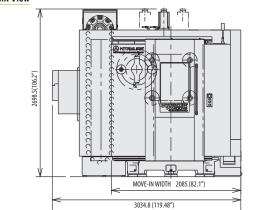
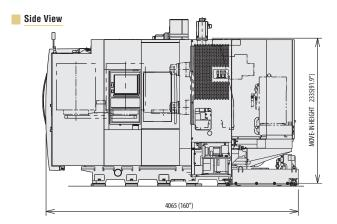
## SPECIFICATIONS Mycenter-HX400iG/500

Table	
Table Size	400 x 400mm (15.7" x 15.7")
Table Indexing	0.001 Degree (4th Axis)
Tapped Hole (Size x Qty.)	M16 x 2.0 x 25
Max. Table Load	350/*400kg (770/*880lbs.) * With Limitations
Max. Workpiece Dia.	Ø630mm (Ø24.8")
Max. Workpiece Height	745mm (29.3")
Travels	
X-Axis Travel	610mm (24.0")
Y-Axis Travel	610mm (24.0")
Z-Axis Travel	610mm (24.0")
B-Axis Travel	0 to 360 Degrees Full 4th Axis
Table Surf. to Spindle Center	40 ~ 650mm (1.6" to 25.6")
Table Center to Spindle Nose	100 ~ 710mm (3.9" to 27.9")
Spindle	
Spindle Taper	#40 NST (HSK-A63 Opt.)
Spindle Speed	40 ~ 15,000min <sup>-1</sup> (20,000min <sup>-1</sup> Opt.)
Drive Method	Direct Drive
Maximum Spindle Torque	95.5 N m (70.4 ft lbs)
Spindle Motor	22kW (30HP AC/ 5 min)
	15kW (20HP AC/10 min)
	11kW (15HP AC/30 min)
	7.5kW (10HP AC/Cont.)
Feed	
Rapid Feed X,Y,Z	60m/min (2,362ipm)
Cutting Feed Rate X,Y,Z	60m/min (2,362ipm)
Rapid Feed (B-Axis)	45,000 deg/min (125min <sup>-1</sup> )
APC	-
Number of Pallets	2
APC Change Time	8.5 seconds
ATC	
Tool Storage Capacity	50 Tools (Opt. 62, 100, 150, 200)
Tool Selection Method	Random bi-directional, Fixed Pot
Tool Holder Style	CT (BT) 40 (HSK-A63 Opt.)
Max. Tool Dia.	Ø95mm (Ø3.7") / Ø150mm (Ø5.9")
Max. Tool Length	370mm (14.6")
Max. Tool Weight	10kg (22 lbs.)
Tool to Tool	1.3 seconds
Chip to Chip	2.5 seconds, min.
Utilities	
Power Requirement	50KVA, 200v AC, 3 Phase
Air Requirement	0.5 MPa, 350L/min (90psi, 13cfm)
For 20,000 min <sup>-1</sup> Spindle	0.5 MPa, 410L/min (90psi, 15cfm)
Machine Dimensions	2 060 v 4 065mm (100 0" v 100 0")
Required Space (W x D)	3,068 x 4,065mm (120.8" x 160.0")
Machine Height	2,739mm (107.8")
Machine Net Weight	9,800kg (21,560 lbs.)
Control	Arumatik Mi

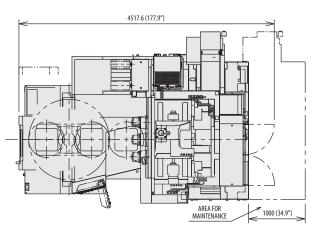
## **FLOOR PLANS**

### Front View





### Layout View





Kitamura Machinery of U.S.A., Inc. 78 East Century Drive, Wheeling, Illinois 60090 +1 847 520 7755 kitamura-machinery.com info@kitamura-machinery.com

Kitamura Machinery Co., Ltd. 1870-Toide, Takaoka-City, Toyama Pref., Japan +81 766 63 1100 kitamura-machinery.co.jp mycenter@kitamura-machinery.co.jp

### Kitamura Machinery GmbH (Europe)

Wahlerstrasse 39, 40472 Dusseldorf, Germany +49 211 65 6077 kitamura-machinery.eu sales@kitamura-machinery.eu PRINTED IN USA 02/22 REV 3



### HORIZONTAL MACHINING CENTER

Specifications subject to change without notice.



# MYCENTER<sup>®</sup> HX400G/500





# HX400iG/500 World's fastest 400mm mid to large size horizontal machining technology

# Superior design and required precision for your most challenging workpieces

Rigid 9,800kg (21,560Lbs) Meehanite cast construction manufactured in Japan with craftsmanship in handscraping techniques

Field expandable 2-station APC with high speed 4th Axis rotary table and rotary scale. Integral drive motor driven with rapids 45.000deg/min (125min<sup>-1</sup>)

Ultra-high-speed rapid/cutting feeds, 60m/min (2,362ipm) on solid box ways

Induction Hardened solid box guideways


Powerful 15,000min<sup>-1</sup>, 30HP Direct Drive, Dual Contact Spindle. 20,000min<sup>-1</sup> HSK spindle is an available option.

Ballscrew cooling and fine resolution linear scale feedback in X. Y. Z axes

Standard hinge belt style conveyor combined with dual internal chip augers = High efficiency chip evacuation



In-house induction hardened solid box ways provide the mass, stability and damping capacity necessary to offer heavier cutting ability, superb surface finishes and longer tool life.



Standard linear (X, Y, Z) and rotary scale (B) feedback offer long term, highest in-class accuracy while minimizing displacement even at outer edges of table limits.


Completely customizable and expandable

Video Guidance and visual programming

Anywhere-Remote E-Mail status updates

user experience

screens





**Generous Work Envelope** 

Ø630mm (Ø24.8") x 745mm (29.3") H. Standard 2-APC system and full 4th axis offer smart fixturing and work holding options. An additional 5th axis can be added to BOTH pallets in the field for ultimate flexibility and less handling of your more complex parts.









e Icon Screen. Advanced touch screen capabilities with user customized main menu touch screen and a variety of visual programming screens and functions that offer the operator faster and easier methods of part set-up and processing.



### Pioneering Icon CNC Operation

67 Million pulse encoder technology with up to 8,192 block look-ahead processing speeds

Software upgrades throughout the life of the control



Maintenance Support Function. Kitamura's Maintenance Support Function offers operator convenience in displaying methods of machining maintenance, repair and parts support on the NC Screen.



Our high efficiency Intelligent Advanced Control System (IAC) consists of a series of strategically located sensors and machine efficiency monitors that work to keep ponent growth due to machining heat build-up to less than ±5 microns (±0.0002")



Video Guidance Useful functions visually walk the user through methods of battery replacement alarm release, APC recovery, PMC ladder and alarm release / quidance making it easier to monitor machine performance and uptime

Positioning Accuracy +/-0.002mm (+/-0.000079") / Full Stroke Repeatability +/-0.001mm (+/-0.000039")

World renowned JAPANESE

## Available Options





Field Expandable

Multi-Pallet Systems

Non-Contact Tool Probe



Machine Monitoring Software Suite MTConnect Ready Adaptor



# design, engineering and manufacture since 1933

### High Speed B-Axis - Integral Drive Motor *Driven* 45,000*deg/min* (125*min*<sup>-1</sup>) Rotation.

*Positioning Accuracy* ±2 arc sec High resolution built-in Heidenhain rotary encoder Zero backlash Dramatically faster indexing time reduces out of cut time and increases the amount of material removed in milling applications. Turning is

### Exclusive 50-tool fixed pot ATC.

In-the-field tool capacity expansion up to 200 tools. Ultra-fast 1.3 sec. T-T change time optimizes machine performance.

possible with "Fastest in class"



Field Retrofittable 5th Axis Rotary Tables (available on both pallets)



Up to 1000psi Coolant Thru the Spindle Available

Double Decker Style Chip Convevor